冀教版 六年级上册

Lesson 15 Winter Fun





a snowman



three snowmen





They are making snowmen.






What do you need to make a snowman?

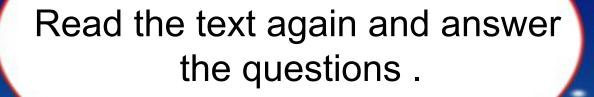


Listen and watch.



What do they need for the snowman?

Objects for the snowman	Parts of the snowman
a big snowball	body
a small snowball	head
a carrot	nose
two stones	eyes
two potatoes	ears
two sticks	arms



While you're reading,

please underline the answers.





Try to read:

I have two stones for his eyes, a

banana for his mouth and two

potatoes for his ears.

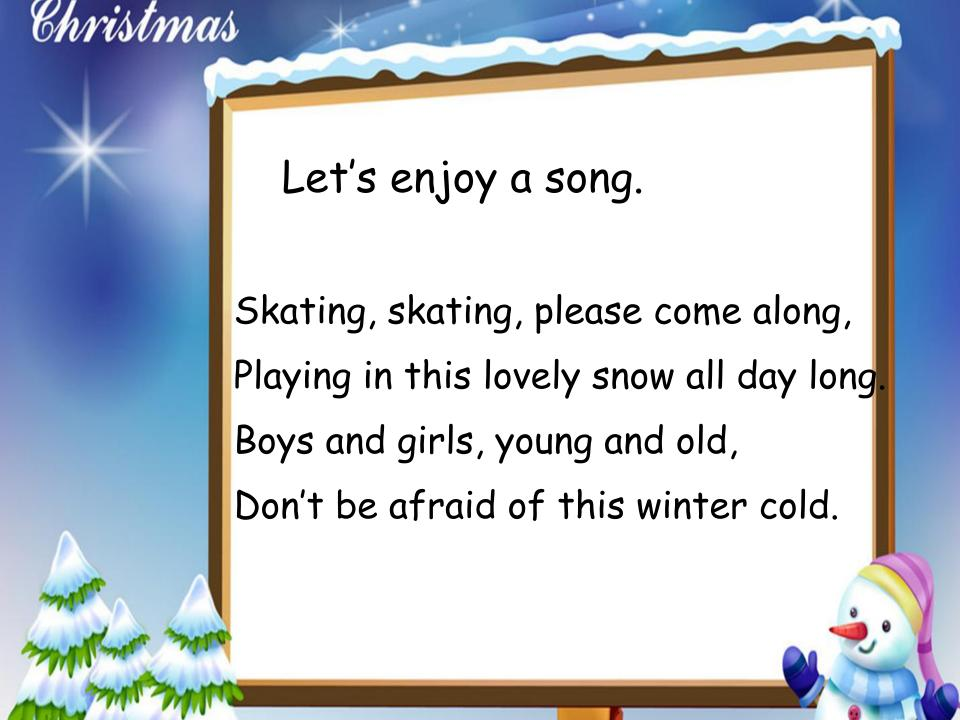
Please read the sentences and number.

- (2) Next we make two balls of paper. One is small and the other is big.
- (3) Then we put the small ball and the big ball in the sock.
- (1) Let's make a sock snowman. First we need a white sock, some paper and crayons.
- (4) Finally, we draw a face and make the snowman beautiful.

Retell in your groups:

Make a snowman

Steps of	Objects for the	Parts of the
making a	snowman	snowman
snowman		
	a big snowball	body
First	a small snowball	head
Next Then	a carrot	nose
Finally	two stones	eye
I many	two potatoes	ear
	two sticks	arm



Write a passage about making a snowman and make it into a poster.

Making a snowman

SO

Winter is coming. It is fun to make a	ENVINIONATION &
snowman.	
First	
I put aon the snowman. Wow! It's	- Sommon on the second of the

naint voil,